



OKLAHOMA HORSE RACING COMMISSION AUDIT REPORT OF GAMING OPERATIONS WILL ROGERS DOWNS AND REMINGTON PARK

Contract Audit

February 2019



State Auditor & Inspector

OKLAHOMA HORSE RACING COMMISSION AUDIT REPORT OF GAMING OPERATIONS WILL ROGERS DOWNS AND REMINGTON PARK FEBRUARY 2019

This publication, issued by the Oklahoma State Auditor and Inspector's Office as authorized by 74 O.S. § 212, has not been printed, but is available on the agency's website (<u>www.sai.ok.gov</u>) and in the Oklahoma Department of Libraries Publications Clearinghouse Digital Collection (<u>http://digitalprairie.ok.gov/cdm/search/collection/audits/</u>) pursuant to 65 O.S. § 3-114.



Cindy Byrd, CPA | State Auditor & Inspector 2300 N. Lincoln Blvd., Room 123, Oklahoma City, OK 73105 | 405.521.3495 | www.sai.ok.gov

March 13, 2019

TO THE MEMBERS OF THE OKLAHOMA HORSE RACING COMMISSION

Transmitted herewith is the Audit Report of Gaming Operations for Will Rogers Downs and Remington Park for the month of February 2019. The report is the result of our monitoring and data accumulation in accordance with the State Auditor and Inspector's contract with the Oklahoma Horse Racing Commission (OHRC) and Title 3A of the Oklahoma Statutes for Gaming.

The goal of the State Auditor and Inspector is to promote accountability and fiscal integrity in state and local government. Maintaining our independence as we provide this service to the taxpayers of Oklahoma is of utmost importance.

We wish to take this opportunity to express our appreciation for the assistance and cooperation extended to our Office during our engagement.

Sincerely,

CINDY BYRD, CPA OKLAHOMA STATE AUDITOR & INSPECTOR



TABLE OF CONTENTS

PAGE

STATE AUDITOR AND INSPECTOR LETTER	4
TOTAL GAMING REVENUE	5
COMPARISON OF PRIOR MONTH AND PRIOR YEAR	6
YEAR TO DATE GAMING TOTALS	7
WILL ROGERS DOWNS REVENUE	8
REMINGTON PARK REVENUE	9
PRIOR TWELVE MONTH GRAPH	10



TO THE MEMBERS OF THE OKLAHOMA HORSE RACING COMMISSION

We performed an audit in accordance with the OHRC Gaming Contract and Title 3A of the Oklahoma Statutes for Gaming. The information presented in this report is derived from gaming data obtained from the gaming vendors and licensees located at Will Rogers Downs and Remington Park for the month of February 2019.

Because our procedures do not constitute an audit conducted in accordance with generally accepted auditing standards, we do not express such an opinion on the information. This report relates only to this information and does not extend to any financial statements of the racetracks or racinos.

In planning and performing these procedures, we considered the internal control structure of the gaming departments; however, our procedures were substantially less in scope than the procedures we would have applied if we had been engaged to express an opinion on the internal controls. Accordingly, we do not express an opinion on their internal control structure.

Sincerely,

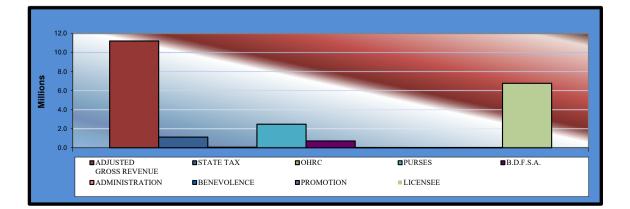
CINDY BYRD, CPA OKLAHOMA STATE AUDITOR & INSPECTOR

March 13, 2019



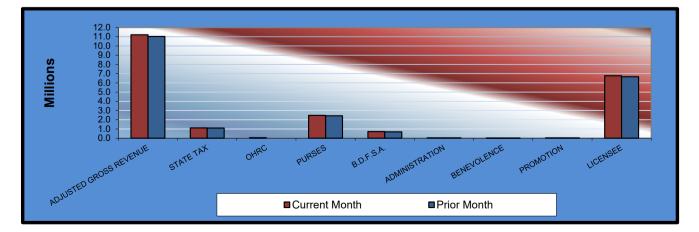
Gaming at Oklahoma Horse Racing Tracks Will Rogers Downs and Remington Park Total Gaming Revenue February 2019

	WILL ROGERS		REMINGTON
Gaming Days This Month	<u>TOTAL</u> 56	DOWNS 28	28
Adjusted Gross Revenue	<u>\$11,210,844.64</u>	<u>\$1,395,002.29</u>	<u>\$9,815,842.35</u>
State Tax			
General Revenue Fund	134,530.15	16,740.04	117,790.11
Education Reform	986,554.33	122,760.20	863,794.13
Oklahoma Horse Racing Commission	56,054.22	6,975.01	49,079.21
Purse Fund			
<u>Purses</u>			
Thoroughbred	1,281,772.01	150,189.43	1,131,582.58
Quarterhorse	1,063,938.63	137,501.02	926,437.61
Paint & Appaloosa	128,436.15	15,277.89	113,158.26
Breeding Development Fund			
Special Account			
Thoroughbred	310,147.62	18,126.31	292,021.31
Quarterhorse	368,789.04	13,983.15	354,805.89
Paint & Appaloosa	30,755.81	1,553.68	29,202.13
Administration			
Thoroughbred	16,327.39	1,726.32	14,601.07
Quarterhorse	14,694.64	1,553.68	13,140.96
Paint & Appaloosa	1,632.73	172.63	1,460.10
<u>Benevolence</u>			
Thoroughbred	8,163.69	863.16	7,300.53
Quarterhorse	7,347.32	776.84	6,570.48
Paint & Appaloosa	816.37	86.32	730.05
Promotions			
Thoroughbred	16,327.39	1,726.32	14,601.07
Quarterhorse	14,694.64	1,553.68	13,140.96
Paint & Appaloosa	1,632.73	172.63	1,460.10
Licensee	\$6,768,229.78	\$903,263.98	\$5,864,965.80



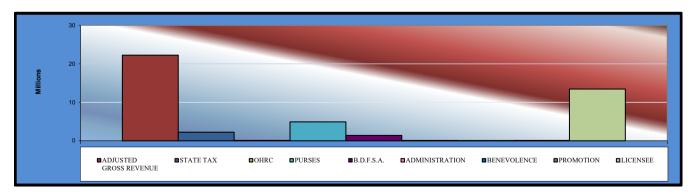
Gaming at Oklahoma Horse Racing Tracks Will Rogers Downs and Remington Park Comparison of Prior Month and Prior Year February 2019

Gaming Days	<u>TOTAL</u> 56	PRIOR <u>MONTH</u> 62	% <u>CHANGE</u> -9.68%	February <u>2018</u> 56	% <u>CHANGE</u> 0.00%
Adjusted Gross Revenue	\$11,210,844.64	\$11,032,062.07	1.62%	\$10,897,692.04	2.87%
State Tax		400 004 75	4.000/	400 770 04	0.070/
General Revenue Fund Education Reform	134,530.15 986,554.33	132,384.75 970,821.47	1.62% 1.62%	130,772.31 958,996.91	2.87% 2.87%
	000,004.00	010,021.41	1.0270	000,000.01	2.07 /0
Oklahoma Horse Racing Commission	56,054.22	55,160.31	1.62%	54,488.45	2.87%
Purse Fund					
Purses					
Thoroughbred	1,281,772.01	1,259,917.26	1.73%	1,244,482.58	3.00%
Quarterhorse	1,063,938.63	1,047,748.38	1.55%	1,035,035.72	2.79%
Paint & Appaloosa	128,436.15	126,280.99	1.71%	131,687.74	-2.47%
Breeding Development Fund					
Special Account					
Thoroughbred	310,147.62	302,091.81	2.67%	298,216.70	4.00%
Quarterhorse	368,789.04	358,059.79	3.00%	353,393.62	4.36%
Paint & Appaloosa	30,755.81	29,919.90	2.79%	22,582.18	36.20%
Administration	10.00-00				a (a)(
Thoroughbred	16,327.39	16,020.60	1.91%	15,822.55	3.19%
Quarterhorse	14,694.64	14,418.55	1.91%	14,240.30	3.19%
Paint & Appaloosa	1,632.73	1,602.07	1.91%	1,582.25	3.19%
Benevolence	0 400 00	0.040.04	4.040/		0.400/
Thoroughbred	8,163.69	8,010.31	1.91%	7,911.28	3.19%
Quarterhorse	7,347.32	7,209.27	1.91%	7,120.15	3.19%
Paint & Appaloosa	816.37	801.03	1.92%	791.13	3.19%
Promotions	40.007.00	40,000,00	4.040/		0.400/
Thoroughbred	16,327.39	16,020.60	1.91%	15,822.55	3.19%
Quarterhorse	14,694.64	14,418.55	1.91%	14,240.30	3.19%
Paint & Appaloosa	1,632.73	1,602.07	1.91%	1,582.25	3.19%
Licensee	\$6,768,229.78	\$6,669,574.36	1.48%	\$6,588,923.07	2.72%



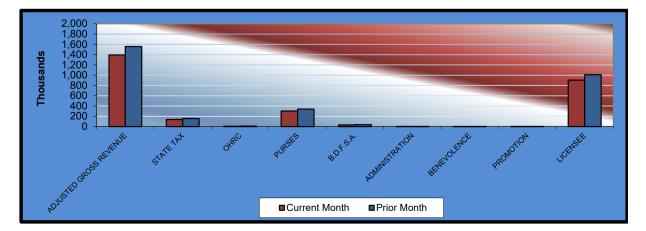
Gaming at Oklahoma Horse Racing Tracks Will Rogers Downs and Remington Park Year to Date Gaming Totals Comparison February 2019

	WILL ROGERS DOWNS	REMINGTON PARK	2019 <u>TOTAL</u>	2018 TOTAL	% <u>CHANGE</u>
Gaming Days This Year	59	59	118	118	0.00%
Adjusted Gross Revenue	<u>\$2,953,347.74</u>	<u>\$19,289,558.97</u>	<u>\$22,242,906.71</u>	<u>\$21,697,331.11</u>	2.51%
State Tax					
General Revenue Fund	35,440.19	231,474.71	266,914.90	260,367.99	2.51%
Education Reform	259,894.62	1,697,481.19	1,957,375.81	1,909,365.15	2.51%
Oklahoma Horse Racing Commission	14,766.74	96,447.79	111,214.53	108,486.65	2.51%
Purse Fund					
Purses					
Thoroughbred	317,964.80	2,223,724.47	2,541,689.27	2,477,405.78	2.59%
Quarterhorse	291,102.26	1,820,584.75	2,111,687.01	2,060,957.47	2.46%
Paint & Appaloosa	32,344.69	222,372.45	254,717.14	262,127.89	-2.83%
Breeding Development Fund					
Special Account					
Thoroughbred	38,375.05	573,864.38	612,239.43	592,953.98	3.25%
Quarterhorse	29,603.61	697,245.22	726,848.83	702,366.33	3.49%
Paint & Appaloosa	3,289.27	57,386.44	60,675.71	44,908.08	35.11%
Administration					
Thoroughbred	3,654.77	28,693.22	32,347.99	31,490.86	2.72%
Quarterhorse	3,289.29	25,823.90	29,113.19	28,341.78	2.72%
Paint & Appaloosa	365.48	2,869.32	3,234.80	3,149.08	2.72%
Benevolence					
Thoroughbred	1,827.39	14,346.61	16,174.00	15,745.43	2.72%
Quarterhorse	1,644.64	12,911.95	14,556.59	14,170.89	2.72%
Paint & Appaloosa	182.74	1,434.66	1,617.40	1,574.55	2.72%
Promotions	• • • · ·				
Thoroughbred	3,654.77	28,693.22	32,347.99	31,490.85	2.72%
Quarterhorse	3,289.29	25,823.90	29,113.19	28,341.78	2.72%
Paint & Appaloosa	365.48	2,869.32	3,234.80	3,149.08	2.72%
Licensee	\$1,912,292.66	\$11,525,511.48	\$13,437,804.14	\$13,120,937.49	2.41%



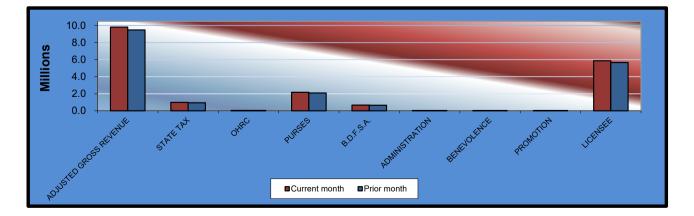
Gaming at Oklahoma Horse Racing Tracks Will Rogers Downs and Remington Park Will Rogers Downs Revenue February 2019

<u>Will Rogers Downs</u> Gaming Days	CURRENT MONTH 28	PRIOR MONTH 31	% <u>CHANGE</u> -9.68%	February <u>2018</u> 28	% <u>CHANGE</u> 0.00%
Adjusted Gross Revenue	\$1,395,002.29	\$1,558,345.45	-10.48%	\$1,551,041.37	-10.06%
State Tax					
General Revenue Fund	16,740.04	18,700.15	-10.48%	18,612.50	-10.06%
Education Reform	122,760.20	137,134.42	-10.48%	136,491.65	-10.06%
Oklahoma Horse Racing					
Commission	6,975.01	7,791.73	-10.48%	7,755.21	-10.06%
Purse Fund					
Purses					
Thoroughbred	150,189.43	167,775.37	-10.48%	166,988.99	-10.06%
Quarterhorse	137,501.02	153,601.24	-10.48%	152,881.30	-10.06%
Paint & Appaloosa	15,277.89	17,066.80	-10.48%	16,986.81	-10.06%
Breeding Development Fund	,			,	
Special Account					
Thoroughbred	18,126.31	20,248.74	-10.48%	20.153.84	-10.06%
Quarterhorse	13,983.15	15,620.46	-10.48%	15,547.25	-10.06%
Paint & Appaloosa	1,553.68	1,735.59	-10.48%	1,727.47	-10.06%
Administration					
Thoroughbred	1,726.32	1,928.45	-10.48%	1,919.41	-10.06%
Quarterhorse	1,553.68	1,735.61	-10.48%	1,727.47	-10.06%
Paint & Appaloosa	172.63	192.85	-10.48%	191.94	-10.06%
Benevolence					
Thoroughbred	863.16	964.23	-10.48%	959.71	-10.06%
Quarterhorse	776.84	867.80	-10.48%	863.74	-10.06%
Paint & Appaloosa	86.32	96.42	-10.48%	95.97	-10.06%
Promotions					
Thoroughbred	1,726.32	1,928.45	-10.48%	1,919.41	-10.06%
Quarterhorse	1,553.68	1,735.61	-10.48%	1,727.47	-10.06%
Paint & Appaloosa	172.63	192.85	-10.48%	191.94	-10.06%
Licensee	\$903,263.98	\$1,009,028.68	-10.48%	\$1,004,299.29	-10.06%

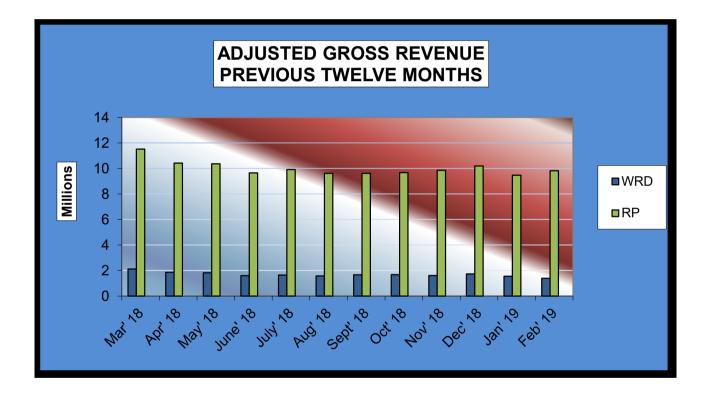


Gaming at Oklahoma Horse Racing Tracks Will Rogers Downs and Remington Park Remington Park Revenue February 2019

<u>Remington Park</u> Gaming Days	CURRENT MONTH 28	PRIOR <u>MONTH</u> 31	% <u>CHANGE</u> -9.68%	February 2018 28	% <u>CHANGE</u> 0.00%
Adjusted Gross Revenue	\$9,815,842.35	\$9,473,716.62	3.61%	\$9,346,650.67	5.02%
State Tax					
General Revenue Fund Education Reform	117,790.11 863,794.13	113,684.60 833,687.05	3.61% 3.61%	112,159.81 822,505.26	5.02% 5.02%
	005,794.15	000,007.00	5.0170	022,303.20	5.02 /0
Oklahoma Horse Racing Commission	49,079.21	47,368.58	3.61%	46,733.24	5.02%
	40,010.21	47,000.00	0.0170	40,700.24	0.02 /0
Purse Fund					
Purses					
Thoroughbred	1,131,582.58	1,092,141.89	3.61%	1,077,493.59	5.02%
Quarterhorse	926,437.61	894,147.14	3.61%	882,154.42	5.02%
Paint & Appaloosa	113,158.26	109,214.19	3.61%	114,700.93	-1.34%
Breeding Development Fund					
Special Account		~~ ~ ~ ~ ~ ~ ~	0.0404		
Thoroughbred	292,021.31	281,843.07	3.61%	278,062.86	5.02%
Quarterhorse	354,805.89	342,439.33	3.61%	337,846.37	5.02%
Paint & Appaloosa	29,202.13	28,184.31	3.61%	20,854.71	40.03%
Administration			0.0404		
Thoroughbred	14,601.07	14,092.15	3.61%	13,903.14	5.02%
Quarterhorse	13,140.96	12,682.94	3.61%	12,512.83	5.02%
Paint & Appaloosa	1,460.10	1,409.22	3.61%	1,390.31	5.02%
Benevolence	7 000 50	7 0 4 0 0 0	0.040/	0.054.57	5 000/
Thoroughbred	7,300.53	7,046.08	3.61%	6,951.57	5.02%
Quarterhorse	6,570.48	6,341.47	3.61%	6,256.41	5.02%
Paint & Appaloosa	730.05	704.61	3.61%	695.16	5.02%
Promotions Therewebbred	14 604 07	14 000 45	2 6 1 0/	12 002 14	E 0.00/
Thoroughbred	14,601.07	14,092.15	3.61%	13,903.14	5.02%
Quarterhorse	13,140.96	12,682.94	3.61%	12,512.83	5.02%
Paint & Appaloosa	1,460.10	1,409.22	3.61%	1,390.31	5.02%
Licensee	\$5,864,965.80	\$5,660,545.68	3.61%	\$5,584,623.78	5.02%



Gaming at Oklahoma Horse Racing Tracks Will Rogers Downs and Remington Park Prior Twelve Month Graph February 2019







Cindy Byrd, CPA | State Auditor & Inspector 2300 N. Lincoln Blvd., Room 123, Oklahoma City, OK 73105 | 405.521.3495 | www.sai.ok.gov